Integrated genomic approaches to decipher quantitative partial resistances

Régine Delourme, Antoine Gravot and Maria J. Manzanares-Dauleux

UMR 1349 INRA - Agrocampus Ouest - Université Rennes 1 Institute of Genetics, Environment and Plant Protection

Rennes - Le Rheu





Different types of resistance

Complete resistance

- Nearly no symptoms
- Qualitative
- Monogenic
- Over-activation of defense responses by *R* genes
 - Easy to use
 - Rapidly overcome

Partial resistance

- Reduction of symptom severity
- Quantitative
- Oligo- or Polygenic
- => mediated by QTLs
- Unknown molecular bases
- Toughness of exploitation
- Potentially more durable

Use of **Quantitative Resistance** alone or in combination with R genes

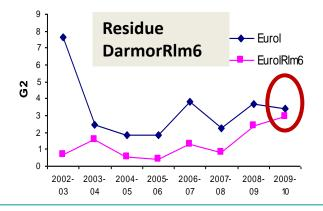
= An effective way to get varieties with improved potential durability



Durability assessment in OSR/Stem canker model

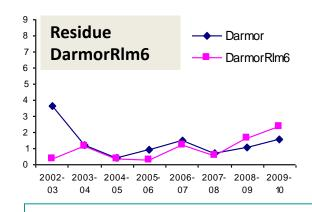
RIm6 in two genetic backgrounds,
Eurol (susceptible), Darmor (QR)After 5
years of
recurrent
selectionrecurrent Lm selection on Eurol-
RIm6 residues(Brun et al 2010)After 5
years of
recurrent
selectionrecurrent Lm selection on Eurol-
RIm6 residues

Three more years of recurrent selection Rex ENDURE project



Loss of *RIm6* Resistance effectiveness was delayed
But the size of virulent population increased

AGRO CAMPUS



Darmor resistance remained high when faced to virulent populations selected on Darmor*RIm6*

 \geq *RIm6* is no more effective with

Decipher Quantitative Resistance

Accumulation of diverse genetic factors

Different genes/alleles Distinct resistance mechanisms

would enhance resistance durability




Assess the genomic localization of QTL Stem canker Decipher mechanisms and metabolic pathways associated with partial resistance Clubroot

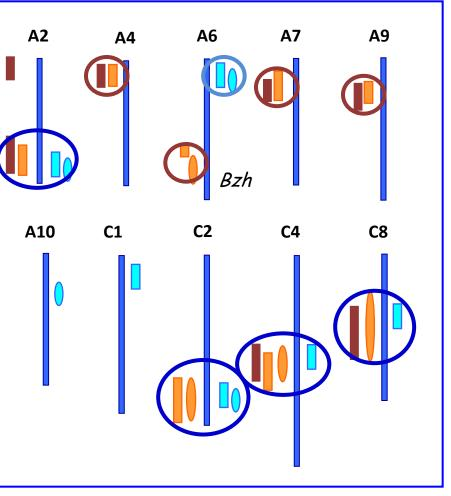


Quantitative Resistance to Leptosphaeria maculans



Resistance QTL in two progenies: Darmor-*bzh* x Yudal Darmor x Samourai





G2 index



Pilet et al, 1998; 2001 Jestin et al, 2012

Quantitative Resistance to Leptosphaeria maculans

Diversity of quantitative resistance factors?

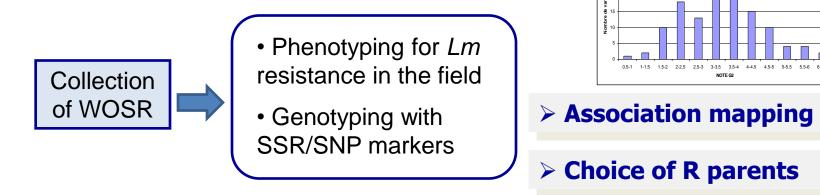
> What is the genomic organisation of QTL for stem canker resistance in WOSR ?

> What is the allelic diversity at these QTL ?

AGRO AMPUS

> Are 'Darmor' QTL present in other WOSR varieties ?

A combined approach of association mapping and linkage mapping using a connected multicross design (C. Jestin PhD Thesis)



GCIRC Technical Meeting 2013, ACW, April 2013

S

Quantitative Resistance to Plasmodiophora brassicae

Structural analysis





Brassica

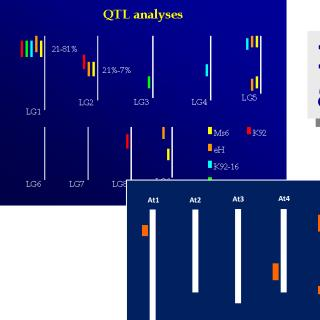
napus

Brassica oleracea

Arabidopsis thaliana

Genetical genomics

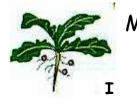
Deciphering associated mechanisms




Manzanares-Dauleux et al, 2000 Rocherieux et al, 2004 Jubault et al, 2008



At5







Transcriptomic variations



Enzymatic / Metabolic variations

Quantitative Resistance to Plasmodiophora brassicae

Metabolic changes associated to partial resistance

Role of primary and secondary metabolisms ?

- i) carry out a **global metabolic profiling** to study the metabolic responses linked with clubroot partial resistance and susceptibility
- **ii) identify biochemical markers**, which can be used to refine and complete our knowledge on the genetic architecture of clubroot partial resistance.

PhD Wagner, 2012 Wagner et al, 2012 Wagner et al, in prep





Conclusions

Complementary approaches to investigate the diversity of QTLs

- ... draw hypotheses on partial quantitative resistance functioning
- ... provide molecular or metabolic markers for discovery of new resistance genotypes or alleles and for breeding

... and prospects

AGRO AMPUS

- ... need to study the stability of the identified QTL/metabolic response in various environments (climate and/or lower N input)
- ... need to investigate interaction between diseases and pests



The Brassica group at IGEPP



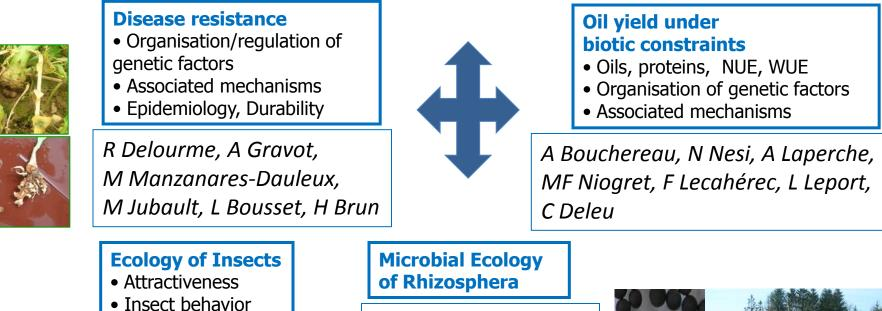
AM Cortesero,

S Dugravot

Describe and use genetic diversity

- Genetic Resources
- Genetic mapping and genome sequencing
- Polyploidy, recombination

AM Chèvre, S Paillard, C Falentin, G Lassalle, A Label, M Renard



A Sarniguet, C Mougel S Daval, L Lebreton



UMR IGEPP Le Rheu

Régine Delourme Maria Manzanares-Dauleux

Lydia Bousset Hortense Brun Anne-Marie Chèvre Claude Domin Philippe Duffé Frédérique Eber Magali Ermel Pascal Glory Antoine Gravot Berline Fopa Fomeju (PhD) Christophe Jestin (PhD) Mélanie Jubault

Anne Laperche Christine Lariagon Anne Levrel Jocelyne Lemoine Séverine Lemarié (PhD) Bruno Marquer Henri Miteul Patrick Vallée Geoffrey Wagner (PhD)



Collaborations

INRA - BIOGER-Grignon Mylène Balesdent Thierry Rouxel Isabelle Fudal

Univ. Hertfordshire, UK Bruce Fitt

Yongju Huang







